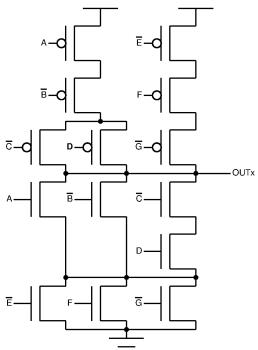
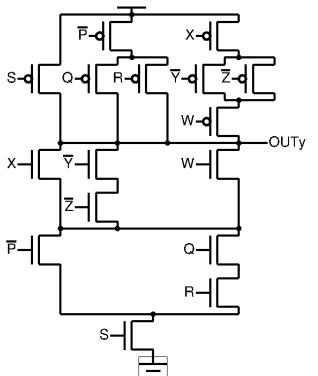
ECE 2020 B	Fundamentals of Digital Design	Spring 2014
4 problems, 7 pages	Exam One Solutions	31 January 2014

Problem 1 (3 parts, 30 points)

Switch-level Design

Part A (24 points) For each expression below, create a switch level implementation using N and P type switches. Assume both inputs and their complements are available. Your design should contain no shorts or floats. Use as few transistors as possible.





OUTx =	$\overline{A} \cdot B \cdot ($	$C + \overline{D}$	$+ E \cdot \overline{F} \cdot G$

 $\begin{array}{lll} \text{OUTy} = & \overline{\left(X + \overline{Y} \cdot \overline{Z} + W\right) \cdot \left(\overline{P} + Q \cdot R\right) \cdot S} \\ \overline{\text{OUTy}} = & \left(X + \overline{Y} \cdot \overline{Z} + W\right) \cdot \left(\overline{P} + Q \cdot R\right) \cdot S \end{array}$

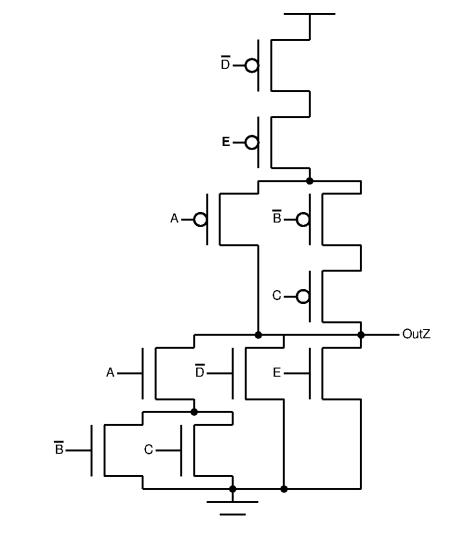
ECE 2020 B

4 problems, 7 pages

Exam One Solutions

31 January 2014

Part B (6 points) Given the pull-down network below, draw the missing pull-up network so that the circuit contains no floats or shorts. Also, write the Boolean expression computed by the completed circuit. (The expression should have complements only over the individual input signals, not over subexpressions.)



$$Out_Z = (\overline{A} + B \cdot \overline{C}) \cdot D \cdot \overline{E}$$

ECE 2020 B	Fundamentals of Digital Design	Spring 2014
4 problems, 7 pages	Exam One Solutions	31 January 2014

Problem 2 (3 parts, 20 points)

Boolean Algebra

Part A (5 points) Transform the following Boolean expression to a form where it can be implemented using switches (i.e., there should only be bars over input variables, not over operations). The behavior of the expression should remain unchanged. Do not implement. $Out_A = \overline{\overline{A} \cdot \overline{B}} \cdot \overline{C} + D \cdot \overline{\overline{E} \cdot \overline{F} \cdot \overline{G}}$

$$Out_A = (A+B) \cdot \overline{C} + D \cdot (E \cdot \overline{F} + \overline{G})$$

Part B (6 points) Derive a canonical sum of products (using minterms) and a product of sums (using maxterms) expression for the truth table below.

А	В	С	F _(A,B,C)
0	0	0	0
1	0	0	1
0	1	0	1
1	1	0	0
0	0	1	1
1	0	1	0
0	1	1	1
1	1	1	1

Standard SOP_(MINTERMS) = $A \overline{B} \overline{C} + \overline{A} B \overline{C} + \overline{A} \overline{B} C + \overline{A} B C + A B C$

Standard $POS_{(MAXTERMS)} =$

 $(A+B+C)\cdot(\overline{A}+\overline{B}+C)\cdot(\overline{A}+B+\overline{C})$

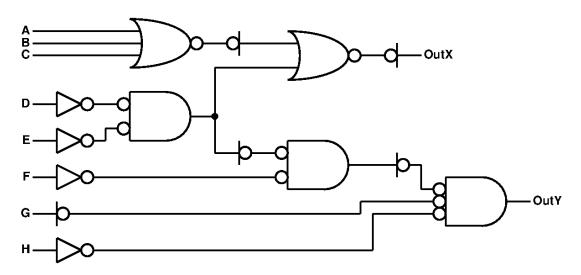
Part C (9 points) Translate the following standard sum of products (which uses minterms) to the equivalent standard product of sums (using maxterms) by first filling in the truth table below and then deriving the standard product of sums from it.

Standard SOP _(MINTERMS) =	$\overline{A}\overline{B}C + A\overline{B}C + A\overline{B}\overline{C} + A\overline{B}\overline{C} + A\overline{B}C$					
	А	В	С	F _(A,B,C)		
	0	0	0	0		
	1	0	0	1		
	0	1	0	0		
	1	1	0	1		
	0	0	1	1		
	1	0	1	1		
	0	1	1	0		
	1	1	1	1		
Standard $POS_{(MAXTERMS)} =$	(A+B+	$\cdot C) \cdot (A$	$+\overline{B}+\overline{C}$	$) \cdot (A + \overline{B} + C)$		

ECE 2020 B	Fundamentals of Digital Design	Spring 2014
4 problems, 7 pages	Exam One Solutions	31 January 2014

Problem 3 (3 parts, 30 points)

Mixed Logic Reengineering

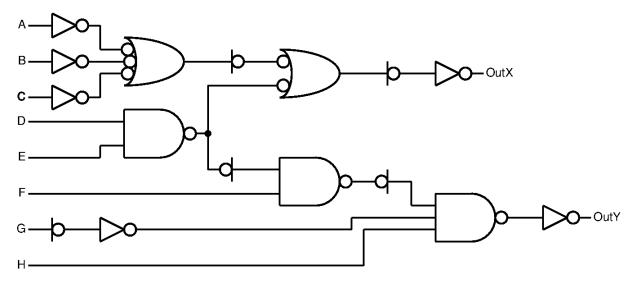


Part A (10 points) Write the output expression for the gate design shown above. Also determine the number of switches used in its implementation.

- $OUTx = \overline{(A+B+C)} + D \cdot E$
- $OUTy = \overline{\overline{D \cdot E} \cdot F} \cdot \overline{G} \cdot H$

switches = 2x6T + 3x4T + 4x2T = 32T

Part B (10 points) Reimplement the behavior below with a mixed logic design style using only NAND gates and inverters. Determine the number of switches used in this implementation.



switches = 2x6T + 3x4T + 6x2T = 36T

ECE 2020 B

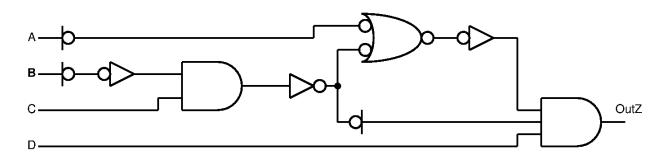
4 problems, 7 pages

Exam One Solutions

31 January 2014

Part C (10 points) Implement the following expression using *only* AND gates and inverters. Then determine the number of transistors required. Use proper mixed logic notation. Do not modify the expression. Do not assume complements of inputs are available.

$$Out_{Z} = (\overline{A} + \overline{B} \cdot C) \cdot \overline{\overline{B} \cdot C} \cdot D$$



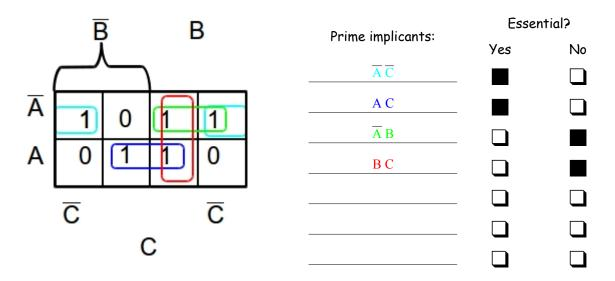
switches = 2x6T + 1x8T + 3x2T = 26T

ECE 2020 B	Fundamentals of Digital Design	Spring 2014
4 problems, 7 pages	Exam One Solutions	31 January 2014

Karnaugh Maps

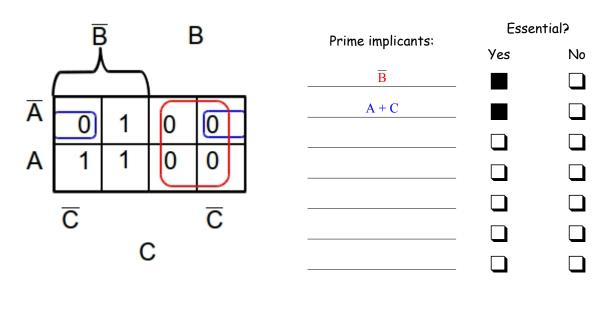
Problem 4 (2 parts, 20 points)

Part A (10 points) Given the following Karnaugh Map, circle and list all the prime implicants, indicating which are essential and write the simplified *sum-of-products* (SOP) expression.



simplified *SOP* expression $\overline{A \cdot \overline{C} + A \cdot C + \overline{A} \cdot B}$ or $\overline{A \cdot \overline{C} + A \cdot C + B \cdot C}$ Part B (10 points) Simplify the following SOP expression using a Karnaugh Map. Circle and list all the prime implicants, indicating which are essential and write the *product-of-sums* (POS) expression.

 $Out = \overline{A} \overline{B} C + A \overline{B} \overline{C} + A \overline{B} C$



Simplified *POS* expression $\overline{B} \cdot (A+C)$