ECE 2030B 12:00pm	Computer Engineering	Fall 2008
4 problems, 5 pages	Exam Two	20 October 2008

Instructions: This is a closed book, closed note exam. Calculators are not permitted. If you have a question, raise your hand and I will come to you. Please work the exam in pencil and do not separate the pages of the exam. For maximum credit, show your work. *Good Luck!*

Your Name (*please print*)

1	2	3	4	total
22	28	16	34	100

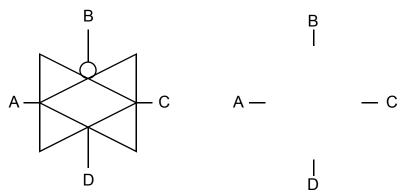


ECE 2030B 12:00pm	Computer Engineering	Fall 2008
4 problems, 5 pages	Exam Two	20 October 2008

Problem 1 (3 parts, 22 points)

Pass Gate Fun

Part A (6 points) For the pass gate symbol shown on the left below, draw its implementation on the right. Be sure that the named terminals (A, B, C, and D) on the right correspond to the icon terminals on the left.



Part B (8 points) Implement a 2 to 1 multiplexer using only pass gates and inverters. Label all inputs (In_0 , In_1 , S) and output (Out).

Part C (8 points) Using the 2 to 1 mux implemented in part B (in icon form), implement a 4 to 1 mux. Label all inputs (In_0 , In_1 , In_2 , In_3 , S_0 , S_1) and output (Out)

Problem 2 (3 parts, 28 points)

Number Systems

Part A (10 points) Convert the following notations:

decimal notation	binary notation
25.125	
123.5	
250.1875	
hexadecimal notation	octal notation
FDA.5	
1BE.1	

Part B (12 points) For the 28 bit representations below, determine the most negative value, most positive value, and step size (difference between sequential values). All answers should be expressed in decimal notation. Fractions (e.g., 3/16ths) may be used. All signed representations are two's complement.

representation	most negative value	most positive value	step size
unsigned integer			
(28 bits) . (0 bits)			
signed fixed-point			
(20 bits) . (8 bits)			
signed fixed-point			
(16 bits) . (12 bits)			
signed fixed-point			
(14 bits) . (14 bits)			

Part C (6 points) A 28 bit single precision floating point representation has a 21 bit mantissa field, a six bit exponent field, and one sign bit. Express answers in decimal, *not powers of two*.

 What is the largest value that can be represented (closest to infinity)?

 What is the smallest value that can be represented (closest to zero)?

 How many decimal significant figures are supported?

ECE 2030B 12:00pm	Computer Engineering	Fall 2008
4 problems, 5 pages	Exam Two	20 October 2008

Problem 3 (1 part, 16 points)

Part A (16 points) For each problem below, compute the operations using the rules of arithmetic, and indicate whether an overflow occurs assuming all numbers are expressed using a **five bit unsigned fixed-point** and **five bit two's complement fixed-point** representations.

	1.011	11.111	0.000	10.001
	+1.011	+ 0.001	<u>- 0.001</u>	<u>- 10.010</u>
result				
unsigned				
error?				
signed				
error?				

Problem 4 (4 parts, 34 points)

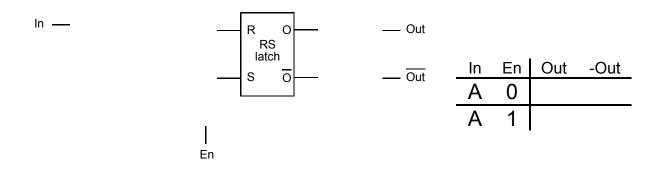
State of the Union

Arithmetic

Part A (7 points) Implement an RS latch with active high inputs, R and S. Use only basic gates (AND, OR, NAND, NOR, and NOT). Label the inputs and output. Also complete the behavior table. Note -Out means \overline{Out} .

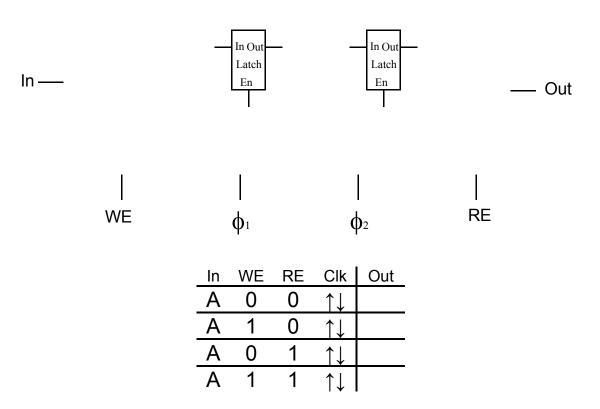
R —	Out	R	S	Out	-Out
	Out	0	0		
		1	0		
S ——	Out	0	1		
-		1	1		

Part B (7 points) Expand the RS latch to a transparent latch and complete the truth table. Use only basic gates (AND, OR, NAND, NOR, and NOT). Label the inputs and output. Also complete the behavior table.



ECE 2030B 12:00pm	Computer Engineering	Fall 2008
4 problems, 5 pages	Exam Two	20 October 2008

Part C (12 points) Build a register using two transparent latches plus a 2to1 mux (draw the labeled icon), a pass gate, and an inverter. Again, complete the behavior table. Recall that the CLK signal indicates a full $\Phi_1 \Phi_2$ cycle; so the output should be the value at the end of a cycle (with the given inputs).



Part D (8 points) Assume the following signals are applied to your register. Draw the output signal **Out**. Draw a vertical line where **In** is sampled. *Draw crosshatch where Out is unknown*.

